


Milli the Millipede

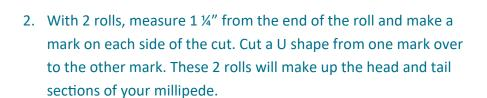
You will need:

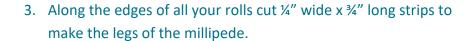
- 3 or more toilet paper rolls or 1-2 paper towel rolls
- Tape and glue
- Pipe cleaner
- Scissors
- Markers and/or paint

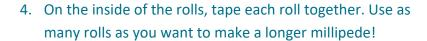


Directions:

1. Cut all the rolls in half lengthwise.





















Milli the Millipede

- 6. Color and decorate the body however you want. For a more realistic millipede, I drew on body segments so that each segment has 2 pairs of legs just like millipedes do!
- Step 6
- 7. Decorate the head with pipe cleaner antennae and draw on the face.

 Optional: Use wiggly eyes instead of drawing on eyes.



8. Share your creation on our "Adventure in EdZOOcation" Facebook page or tag the North Carolina Zoo at #NCZOO or #NCZOOED. Happy decomposing!:)

